#### 2000 International Powered Lift Conference



# V/STOL Fighter Programs in Germany: 1956-1975

Mike Hirschberg ANSER, Inc. 1 November 2000

# Overview

- Overview
- Pre-VJ 101C Concepts
- VJ 101C
- VJ 101C Follow-On Concepts
- Pre-VAK 191 Concepts
- VAK 191
- VAK 191 Follow-On Concepts
- End Results



Supersonic fighter-interceptor



Transonic nuclear strike fighter

# **Historical Overview**

- May 1955 Germany entered NATO
- The re-formed German Luftwaffe envisioned creation of core combat capability primarily consisting of V/STOL aircraft
  - Designed to free aircraft from dependency on large, vulnerable airfields
- Development started on 3 VTOL aircraft
  - High altitude supersonic fighter-interceptor
    - EWR VJ 101C
  - Low altitude nuclear strike fighter
    - VFW VAK 191B
  - Theater tactical airlift aircraft
    - Dornier Do 31

# The EWR VJ 101C V/STOL Fighter



# **VJ 101 Requirements**

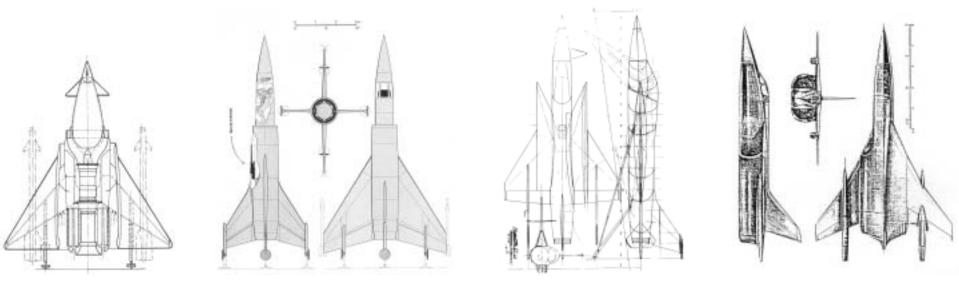
- VJ = Vertikal Jäger = V/STOL Fighter
- Intended as replacement for Lockheed F-104G
  - Initial requirements Nov 1956
  - V/STOL requirements added Feb 1957
- VJ 101 Specifications:
- Operational range: 54-270 nm
- Max altitude: 65,600-72,200 ft
- Maximum speed: Mach 2.5
- Vertical take-off with 25% reserve power
- Time to climb to 65,600 ft

<u>F-104G Characteristics</u>:

- Operational range: 260 648 nm
- Max altitude: 58,000 ft 90,000 ft
- Maximum speed: Mach 2.2
- Take-off distance 3,000 ft3
- Time to climb to 50,000 ft approx 140 s
- Payload of two air-to-air missiles and 20 mm cannon

# **Initial Tailsitter Designs**

- After the war, almost no aircraft work in Germany
  - Many German engineers went abroad to work
  - Some on the French SNECMA Coléoptère
- Four companies responded to requirements with studies
  Numerous concepts, each had tailsitter designs



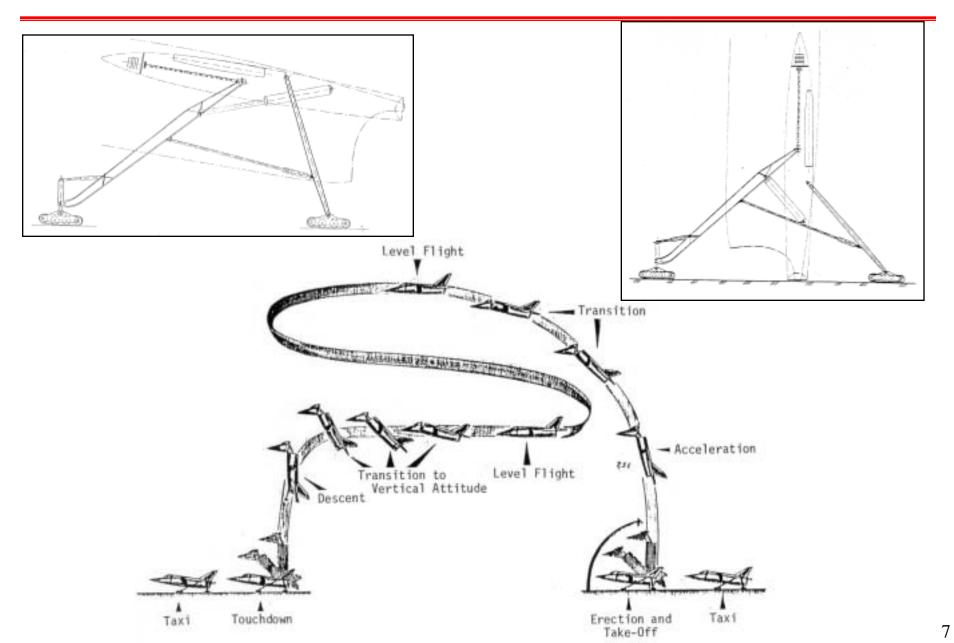
Bolköw P 110.1

Heinkel He 231

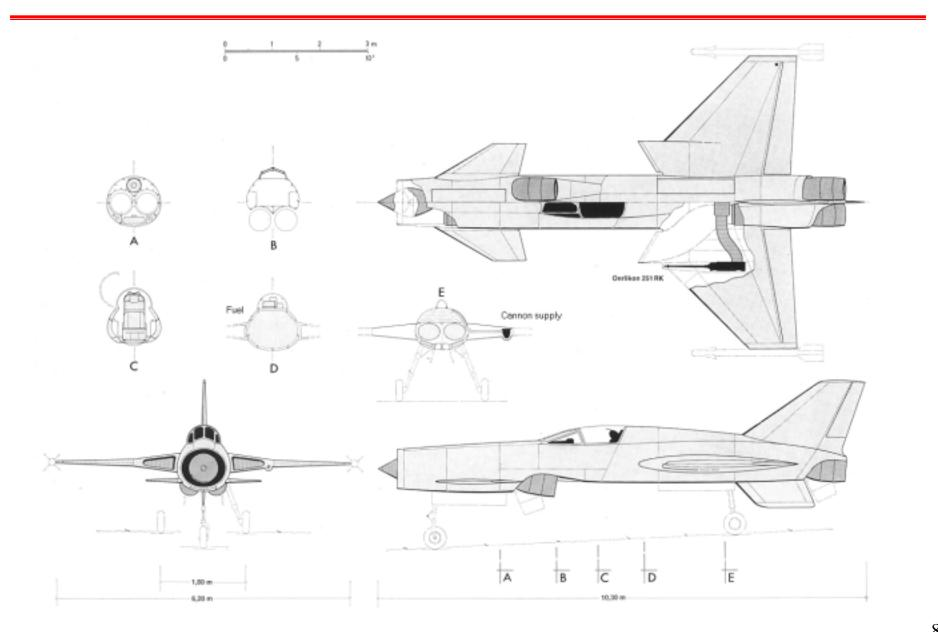
Messerschmitt Me X1-21

Focke Wulf Fw 860

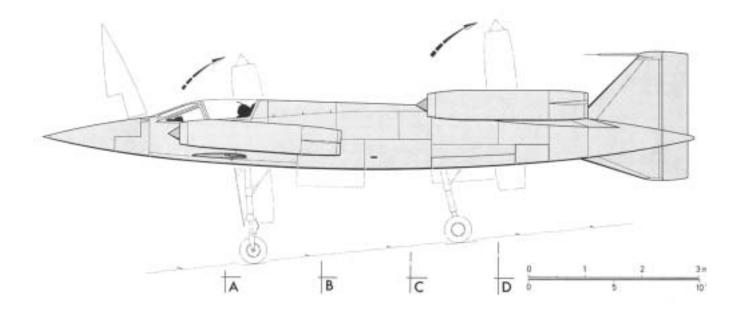
#### **Focke-Wulf 860 Tailsitter Concept**




#### Heinkel He 231

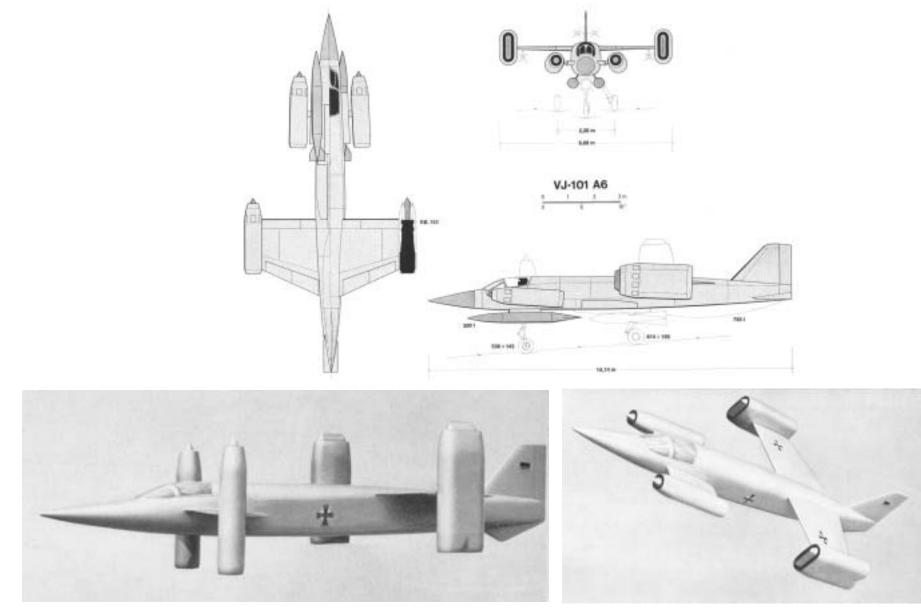


#### Heinkel He 231 (VJ 101A)






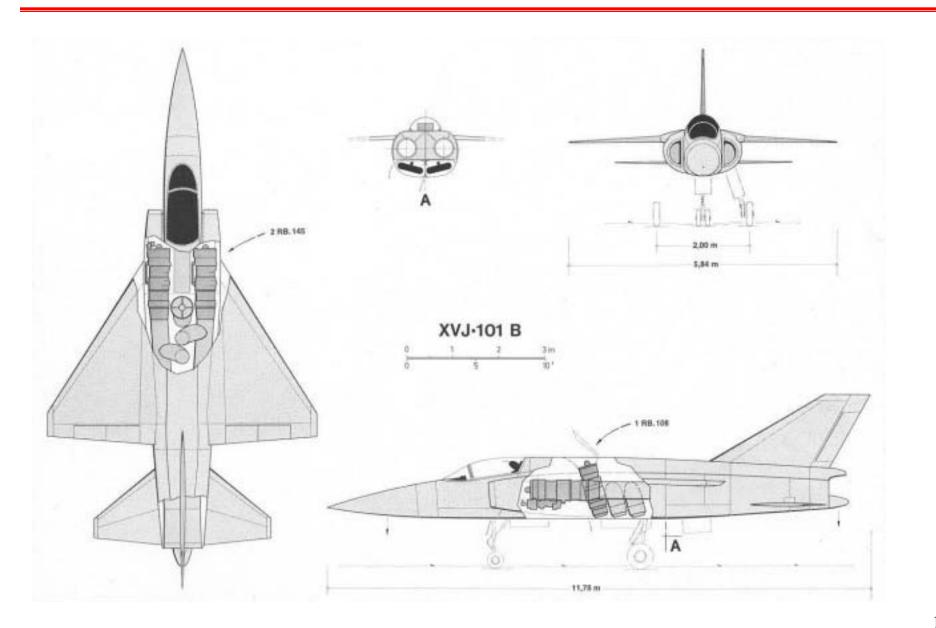
#### Heinkel VJ 101A6



#### Messerschmitt P 1227 (VJ 101B)

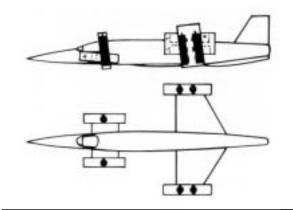


#### **Messerschmitt XVJ 101B**

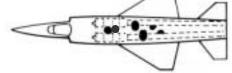


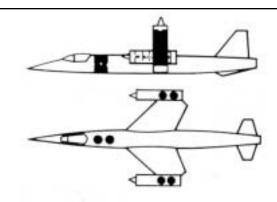
# **Design Convergence**

- Defense Ministry encouraged competitors to develop a joint design
- Consortium founded in Feb 1959 of the (southern) German companies: Messerschmitt, Heinkel, and Bölkow known as Entwicklungsring-Süd (EWR-Süd)
- Combined solution reached in Sep 1959
  - Heinkel dropped canards
  - Messerschmitt accepted podded engines
- Lift plus lift/cruise propulsion concept with 2 lift engines and 4 lift/cruise engines
- EWR awarded contract in December 1959
- Extensive test program to validate design concept and reduce risk utilizing:
  - ground test rigs
  - hover test rigs
  - flight demonstrator aircraft

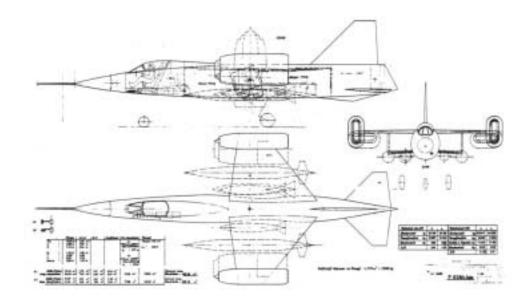


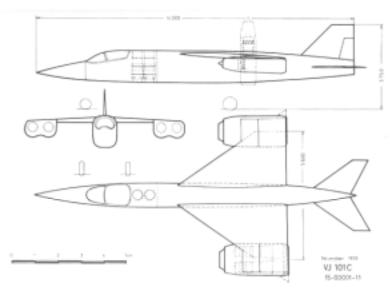


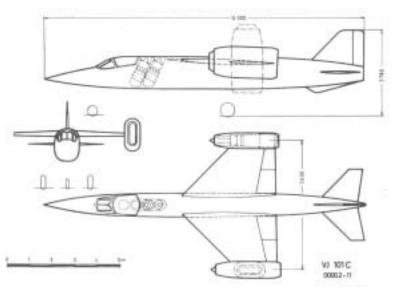




#### **VJ 101C Evolution**







### **VJ 101C Research Aircraft**

Two supersonic single-seat VTOL research aircraft (X1 and X2) to support the VJ 101C development

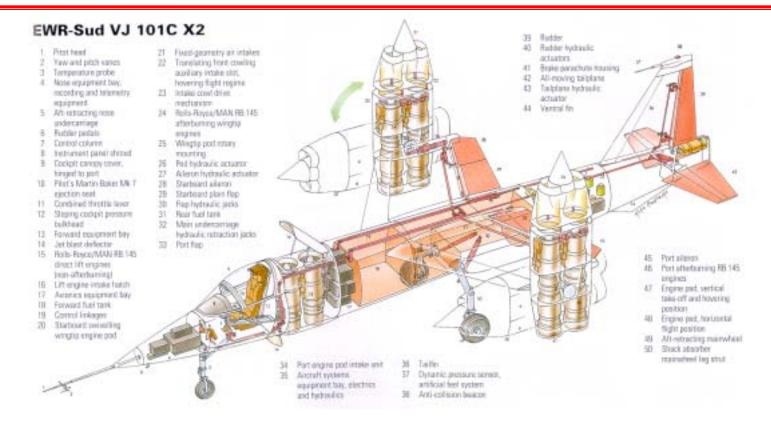


• X1 intended to focus on V/STOL aspects of the program




• X2 equipped with afterburning wingtip engines to expand the VJ 101C flight envelope beyond Mach 1

# **VJ 101C Propulsion System**



- Lift plus lift/cruise propulsion concept
- Powered by 6 Rolls-Royce RB.145 turbojet engines
  - 2 engines mounted in tandem aft of cockpit
  - 4 engines carried in wingtip swiveling nacelles
- Wingtip engine nacelles capable of movement from full aft to 6 degrees forward of vertical

#### **Ground Testbed**



- Flight control experiments were conducted using ground test rig called the Wippe ("see-saw")
- RB.108 lift engine could be used for pitch or roll
- Wippe used for initial development of thrust modulation stability augmentation system

# VJ 101 Hover Rig




- Hover rig designed to simulate geometric layout of VJ 101C aircraft in hovering mode
  - Orientation of engines, cockpit, and landing gear designed to be as similar to actual aircraft as possible
  - Thrust to moment of inertia ratio equal to that of VJ 101C
  - Fitted with capability to swivel wingtip engines plus or minus 6 degrees from the vertical for yaw control
- Rig proved valuable for flight control system evaluation and initial pilot training

# **VJ 101C Hover Performance**



- Initial hover tests conducted in captive mode using telescoping pylon enabling vertical motion as well as pitch, roll, and yaw motion
- Free-flight hover conducted in April 1963 after successful completion of tethered testing
- Initially tested with a fixed landing gear
- Aircraft thrust-modulated flight control system and attitude control approach demonstrated to be effective

#### **Vertical Takeoff and Landing Techniques**



- Vertical Takeoff
  - Jump technique minimized adverse near-field hot gas effects
  - Far-field gas ingestion effects reduced by tilting the aircraft forward after jump takeoff
- Vertical Landing
  - After slowing aircraft, landing gear/flaps lowered and lift engines started
  - As forward airspeed continued to decrease wingtip nacelles tilted toward 90 degree position, followed by vertical landing

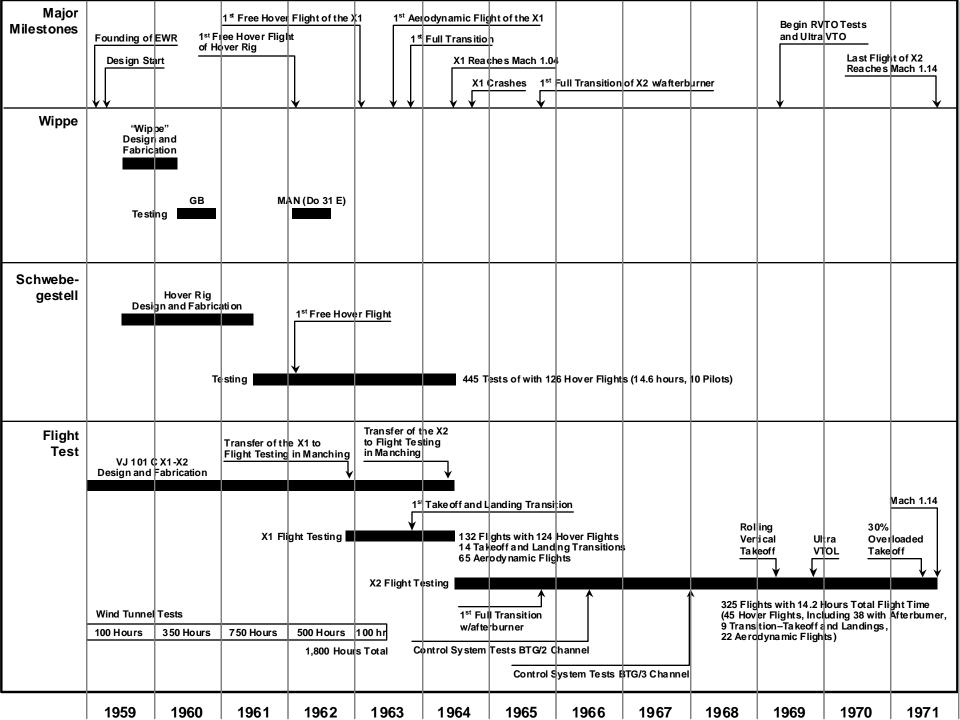
# **Afterburner Usage Effects**



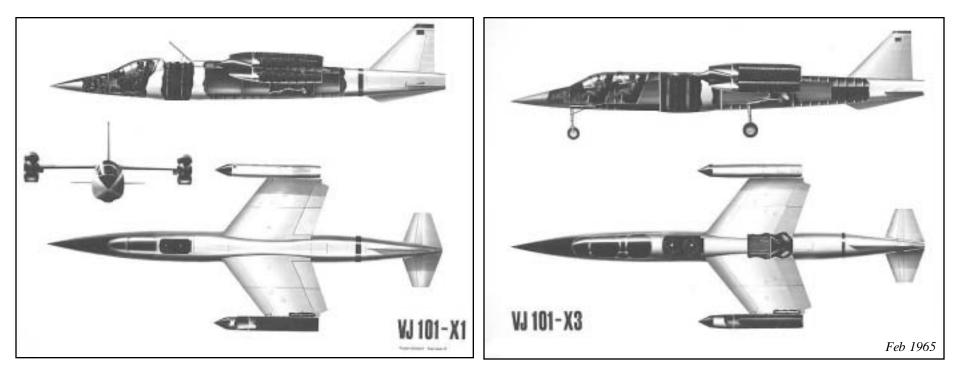
- Use of afterburning during vertical takeoffs and landings found to have adverse effects:
  - Extensive runway damage
  - Very high temperature exhaust gases reflected onto aircraft skin and tires
- Short takeoff run technique developed to minimize adverse effects of afterburner usage

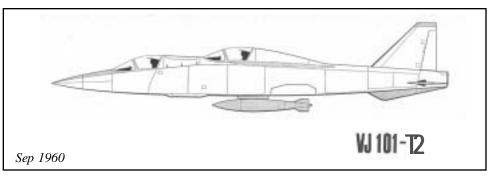
# **VJ 101C Crashes**

- VJ 101C X1 was destroyed on 14 Sept 1964
  - Uncommanded roll during a conventional take-off
  - Roll rate gyro was installed with reverse polarity
  - Lost on the 132nd flight
    - 124 hover flights
    - 14 transitions
    - First supersonic V/STOL -- Mach 1.08 without afterburner
- VJ 101C X2 suffered a hard landing in 1967
  - Ingested hot engine gases while taking off from a raised platform
  - Failure of the landing gear and serious damage to the aircraft
  - Rebuilt to flying status
  - Flew a total of 325 flights
    - 45 hover flights including 38 with afterburner
    - 9 transitions
    - Mach 1.14 highest test speed

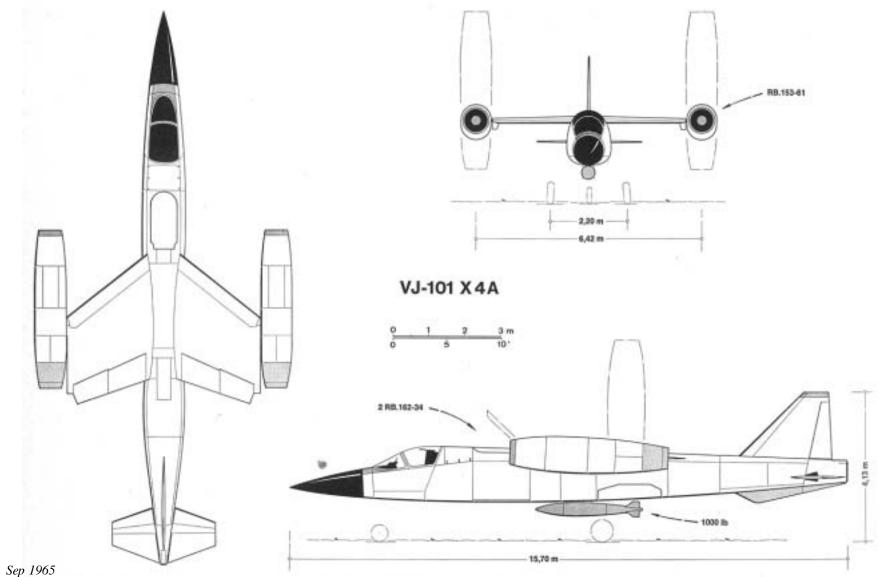


#### **VJ 101C Two Seaters**

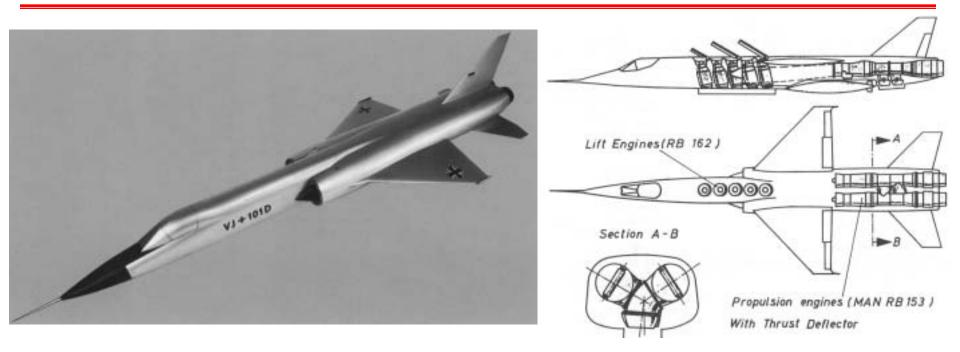




#### **VJ 101 X4A**

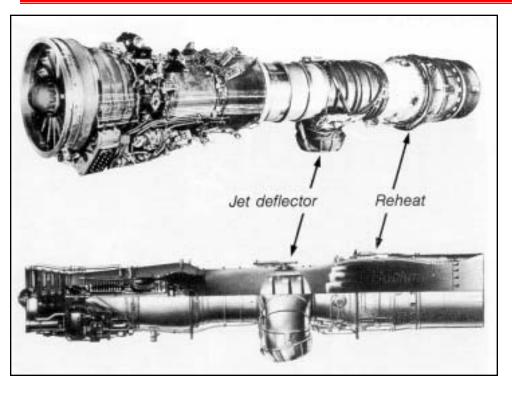


# **VJ 101D Design Concept**



- VJ 101D represented major design shift away from VJ 101C demonstrator aircraft due to a NATO shift in strategy in mid-1961
- Primary VJ 101 combat role redefined to that of a low altitude VTOL strike fighter with supersonic high altitude capability
- Aircraft reconfigured with 2 fuselage mounted lift/cruise engines along with 5 lift engines in tandem
  - Rolls-Royce/MAN RB.153 lift/cruise engines in aft fuselage
  - Rolls-Royce RB.162 lift engines in forward fuselage

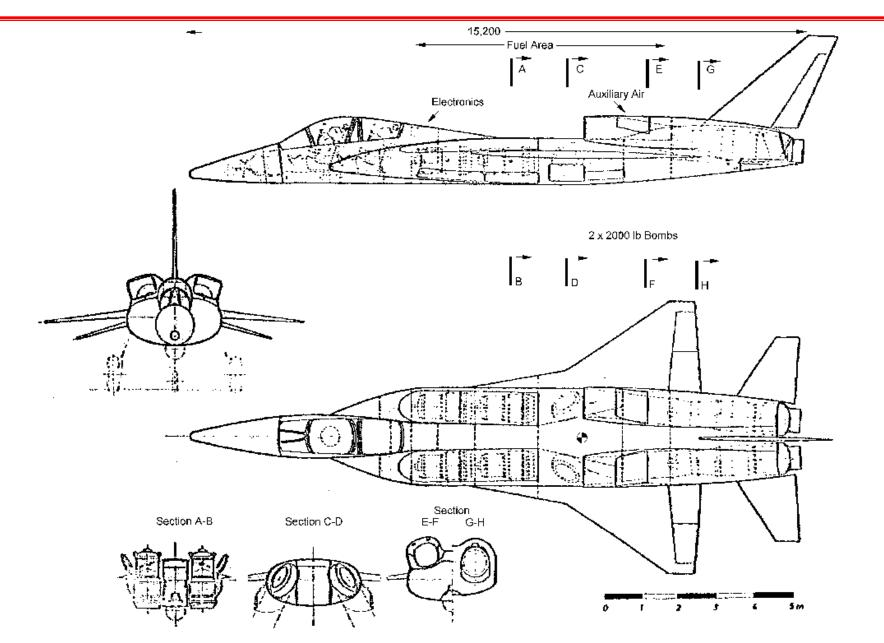
# **VJ 101D Propulsion System**



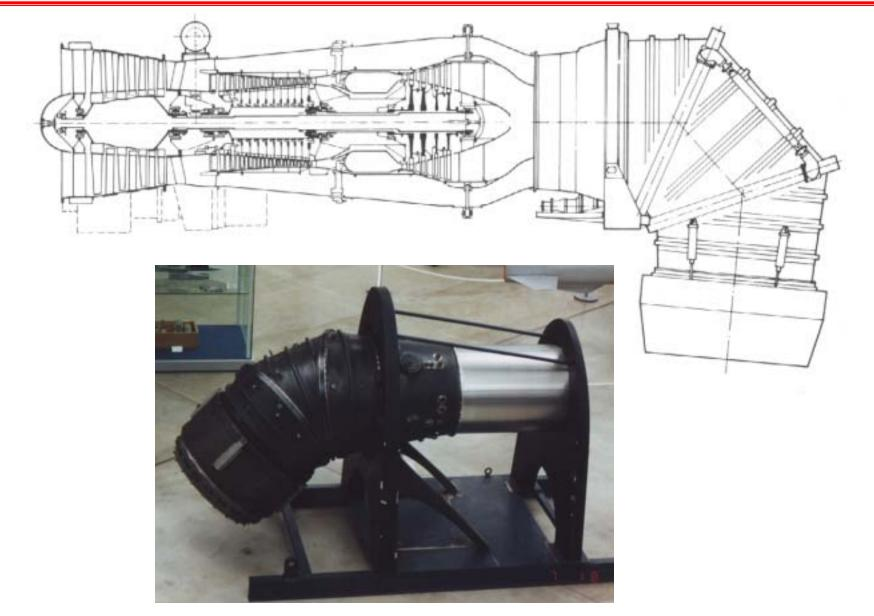
- Deflector nozzles with 15° swivel
- 6,850 lb thrust (30.5 kN)
- 11,750 lb in afterburner (52.3 kN)
- 6 engines were built
- Total running time 1,502 hours

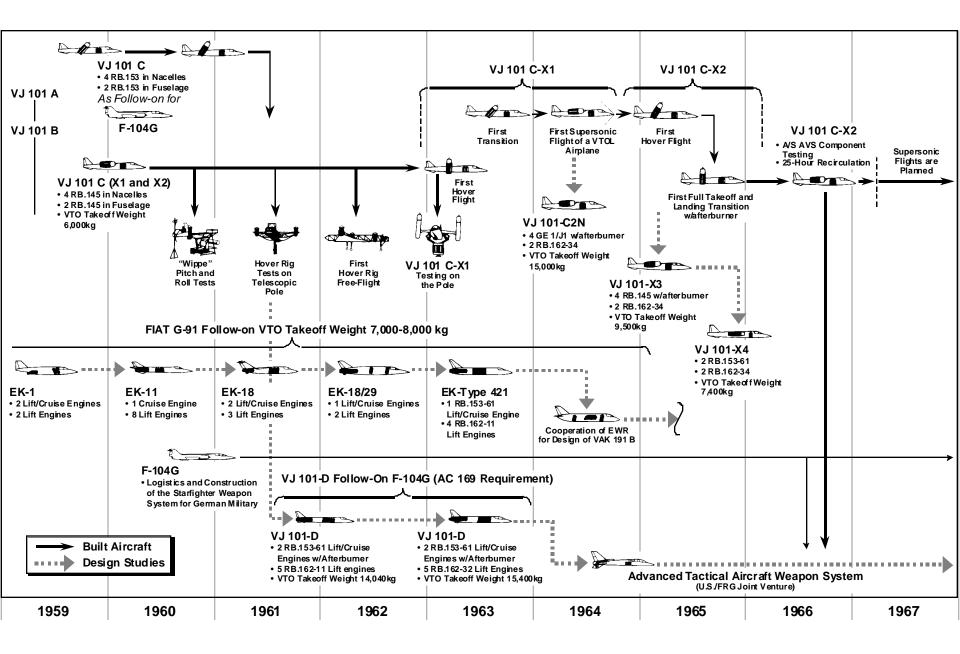


#### **VJ 101E**



# **VJ 101E Propulsion System**






# The VFW VAK 191 V/STOL Strike Fighter



# VAK 191B Nuclear Strike Fighter

- VAK 191B optimized as single-mission design to deliver a nuclear weapon
- High speed low altitude profile taking off and landing vertically from dispersed sites
- Design sized to be as small as possible to meet mission requirements
- Propulsion concept included vectored thrust lift/cruise engine plus 2 vertical lift engines
- VAK = Vertikalstartendes Aufklärungs und Kampfflugzeug (V/STOL Reconnaissance and Strike Aircraft)

#### VAK 191B Overview



- Program began in 1962 to replace Fiat G.91 ground attack fighter with VTOL aircraft optimized for nuclear strike role
- Development undertaken by multi-national team led by a (northern) German consortium known as Vereinigte Flugtechnische Werke (VFW), which included Focke-Wulf, Heinkel and Weser

- Formed December 1963

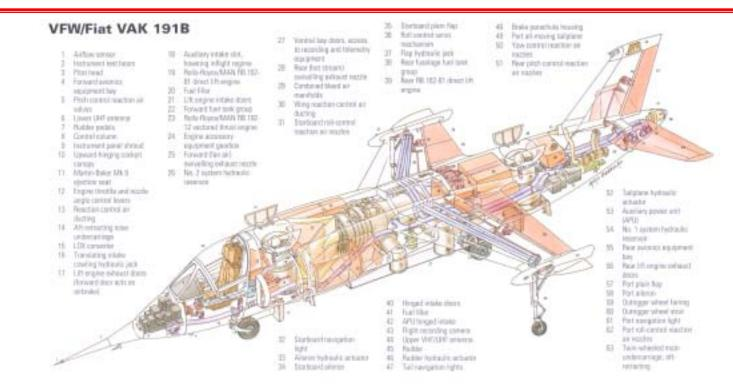
- Change in NATO policy from nuclear retaliation to flexible response drastically altered aircraft requirements
- Competing designs submitted by Hawker, EWR and Fiat

# VAK 191B Project Focus Shift



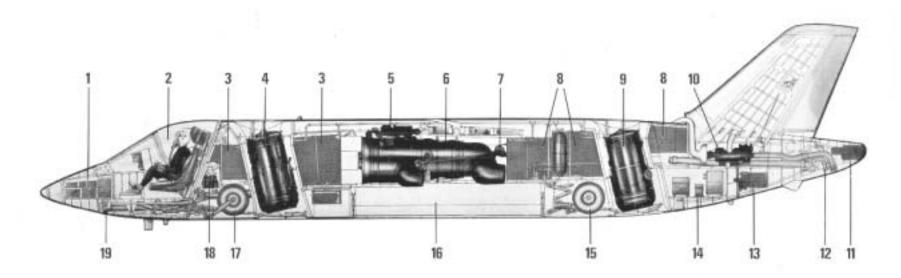
- After change in NATO strategy project refocused as experimental V/STOL technology demonstrator
- 3 VAK 191B aircraft flown during flight test program from 1970-1972, further tested from 1974-75
- Many V/STOL and other advanced aircraft technologies, such as fly-by-wire (FBW) flight control systems, were successfully demonstrated

# VAK 191B Concept



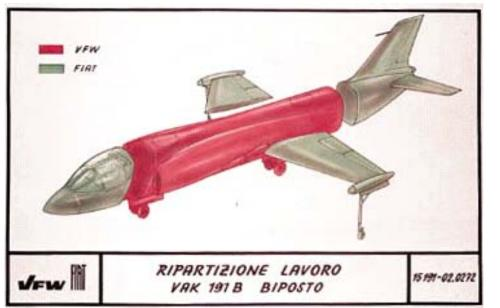
- Rolls-Royce and MTU teamed for propulsion
- German design team reasoned it was inefficient to design a VTOL aircraft with a single large vectored thrust engine
  - unnecessarily heavy/oversized for cruise
  - uneconomical operation
  - high aircraft drag resulting from large inlet area

# NATO VAK 191 Requirement




- Fiat G.91 Replacement
  - UK, Italy, Germany
- Formal NATO VAK 191 specifications:
  - Delivery of a single nuclear weapon at Mach 0.92 and low altitude
  - Low-low mission profile with a combat radius of 320 km (180 nm)
  - VTOL operations from dispersed hardened sites
  - Supersonic dash capability (Mach 1.2-1.4) at medium to high altitudes
  - 15,000-16,000 lb gross takeoff weight

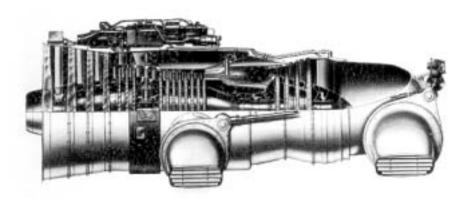
#### **Fiat Involvement**

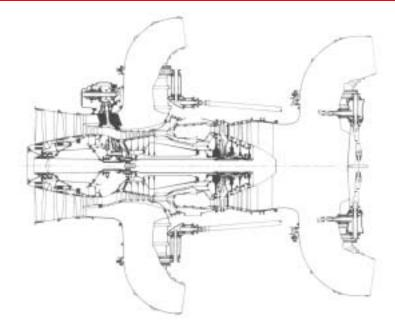



- Originally Italy had a 40% stake in the program
- Fiat major subcontractor
- Two-seat trainer planned but cancelled in 1966
- Italy withdrew in 1967
- Fiat remained a partner



## **RR/MTU RB.193-12 Lift/Cruise Engine**







#### **Dimensions:**

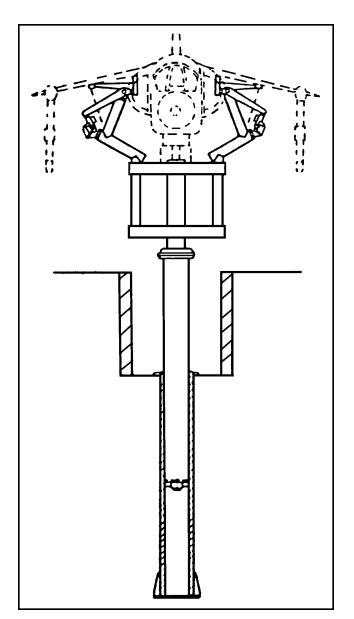
101.4 in	2.6 m
34.3 in	0.87 m
1,742 lbs	790 kg
2,315 lbs	1050 kg
10,163 lbs	45 kN
	34.3 in 1,742 lbs 2,315 lbs

# **SG-1262 Hovering Rig**



- Open-girder fuselage powered by 5 Rolls-Royce RB.108 liftengines of 2,200 lb static thrust each.
  - 3 center engines simulated vertical thrust produced by lift/cruise engine of VAK 191B
  - 2 front/rear engines simulated aircraft lift engines
- Control accomplished via vertically-thrusting "puffer-jets"

## **Ground and Captive Testing**





- VAK 191B program made use of extensive hardware development testing and preflight preparation phase including:
  - Wind tunnel testing
  - 5 engine hover rig capable of free-flight to evaluate FBW flight control system
  - Captive testing of VAK 191B with a telescoping (pedestal-mounted) test apparatus

#### **Hover Performance**



- Good precision and low pilot workload when out-of-ground-effect due to attitude-command FBW flight control systems
- Hover in-ground-effect unsteady resulting from recirculation and hot gas ingestion
- Non-linear pitch-attitude control response due to mixing of lift engines thrust modulation with reaction bleed air forces

#### **Short Takeoff Performance**



- Short rolling takeoffs accomplished by starting lift engines during takeoff roll
- Short takeoff performance of VAK 191B considered poor because of small wing and high lift engine ram drag
- Procedure resulted in high pilot workload and was not deemed operationally suitable

# **Conventional Takeoff and Landing**



Takeoff

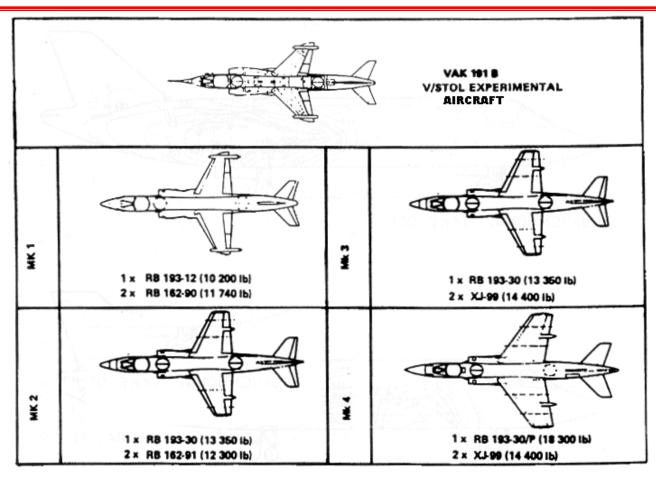
- Aircraft design based on VTOL operation only
- Small wing area and high wing loading required takeoff speeds near 230 kts
- Rotation of aircraft difficult because of landing gear arrangement and small tailplane
- Landing
  - One emergency conventional landing successfully made, but well above max landing gear design speed (190 vs 160 kt)

### **Transition Flight Performance**



- High required transition speeds (over 200 kts)
- Acceleration in upper transition speed range barely adequate at nominal gross weights
- High induced drag associated with small low aspect ratio swept wing
- High momentum drag due to flow turning through lift engines

## **NATO Strategy Shift**



- Change in NATO strategy from massive nuclear retaliation to flexible response
- NATO strike aircraft needed robust conventional weapons capability
- Nuclear role deleted and VTOL capability de-emphasized from G.91 replacement requirement

## VAK 191B Mk. 2



- VFW proposed VAK 191B Mk. 2 variant to create more flexible design with good weapons payload and high maneuverability
- VAK 191B Mk. 2 featured:
  - 50% increase in wing area
  - Uprating of lift/cruise engine thrust by 30%
  - Uprating of lift engine thrust by 5%
  - Addition of 4 underwing ordnance pylons

# VAK 191B Observations


- VAK 191B designed as smallest VTOL aircraft capable of flying a single nuclear strike mission
- Design concept resulted in an aircraft with severely limited flexibility for other missions
- Design was not amenable to growth without carrying high risk of an uncontrollable weight spiral
- Aircraft had poor thrust-to-weight ratio and high wing loading resulting in seriously limited use for conventional ground attack missions
- VAK 191B was a useful demonstrator in proving feasibility of advanced technologies
  - Fly-By-Wire
  - 4,000 psi hydraulic system
  - APU


#### **Aftermath: AVS Program**



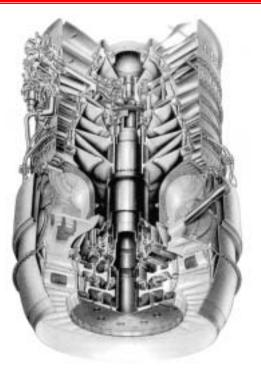
- Advanced V/STOL Tactical Fighter Weapons System (AVS)
- Design study for an F-104G successor with V/STOL capability
- Joint German / US project with EWR / Boeing then EWR / Fairchild Hiller Republic
- Program ran from 1964-68

#### AVS






# **Aftermath: AVS Propulsion System**



- Rolls-Royce Allison XJ99 Lift Engine
  - Development 1965-1971
  - Engine tests in 1968
  - 8690 lb thrust (39 kN)
  - 17.6 T/W




- Nozzle tests conducted
  - Half-scale actuated
  - Full-scale nonactuated
  - Afterburner operations

# Aftermath: EWR A 400 Design Study

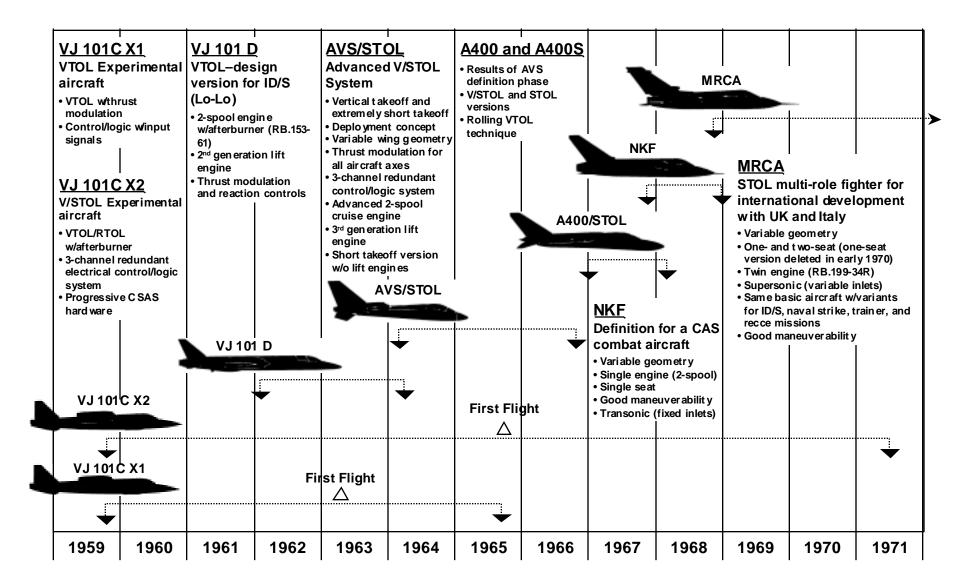


- EWR design studies 1965-1968
- STOL and V/STOL versions (with lift engines)

#### **Aftermath: Panavia Tornado**



- Multi-Role Combat Aircraft (MRCA)
- Germany/Italy/UK program initiated in 1968
- First flight August 1974 with full-scale development March 1976
- Nearly 1000 aircraft built through end of production in 1993



# Summary

- In the 1960s and early 1970s, the German Luftwaffe developed three V/STOL aircraft
  - High altitude supersonic fighter-interceptor
    - EWR VJ 101C
  - Low altitude nuclear strike fighter
    - VFW VAK 191B
  - Theater tactical airlift aircraft -- subject of a future paper!
    - Dornier Do 31
- All fell victim to challenging and changing requirements